

## **POLYWOOD**

**Assembly Instructions** 



#### Having Trouble?

If you have questions or concerns regarding assembly instructions or missing parts, please contact us at (833) 665-6300 or email support@polywoodoutdoor.com





#### Share your space

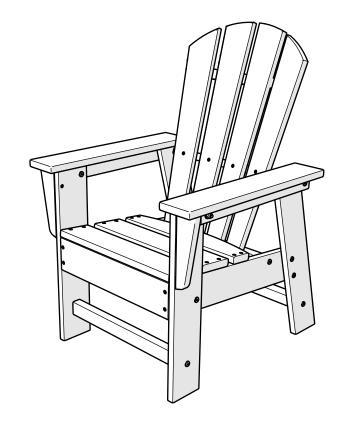
We love to see where our furniture ends up — snap a pic and share it on Instagram or Facebook!

#polywood



#### Watch & Learn

For assembly videos and more, visit youtube.com/polywood



# SBD12 Kids Casual Chair



To view our full warranty, please visit polywoodoutdoor.com/warranty

Easily register your product using one of the methods below:

#### Text POLYWOOD to 71403

Receive a link to register online

— or —

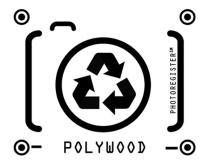
#### Register on our website

register.polywoodoutdoor.com

- or -

#### **Send a Picture**

Take a photo of the icon below and text it to 71403 (US only)





#### Cleaning Tips

Even POLYWOOD gets dirty — here are some ways to help keep it clean:

#### For a quick clean:

Simply wipe down with soap and water.

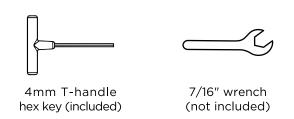
#### For a deeper clean:

You'll need:

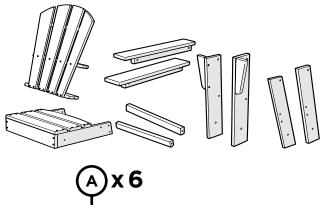
- » 1/3 bleach and 2/3 water solution
- » clean cloth
- » soft bristle brush

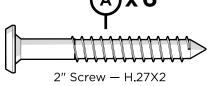
Wipe on solution with your cloth and let it sit on the lumber for a few minutes (this will not affect the color). Then, loosen any dirt and debris that may catch in surface grooves with a soft bristle brush; hose down to rinse.

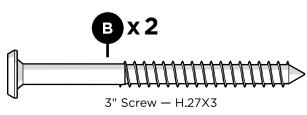
### **TOOLS**

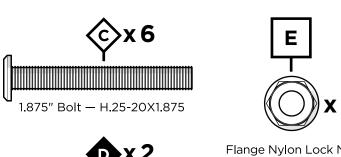


## PARTS











Something missing? Call (833) 665-6300

