

# Having Trouble?

If you have questions or concerns regarding assembly instructions or missing parts, please contact us at **(877) 457-3284** or email **support@polywoodoutdoor.com** 

.....

•••••

.....



### Share your space

We love to see where our furniture ends up — snap a pic and share it on Instagram or Facebook! #polywood

# POLYWOOD

Assembly Instructions





## 20-Year Warranty

To view our full warranty, please visit polywoodoutdoor.com/warranty

Easily register your product using one of the methods below:

#### Text POLYWOOD to 71403

Receive a link to register online

— or —

Register on our website register.polywoodoutdoor.com

— or —

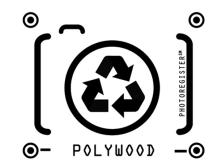
Send a Picture Take a photo of the icon below and text it to 71403 (US only)



#### Watch & Learn

For assembly videos and more, visit **youtube.com/polywood** 

NB48 / NB60 Nautical Bench





# Cleaning Tips

Even POLYWOOD gets dirty – here are some ways to help keep it clean:

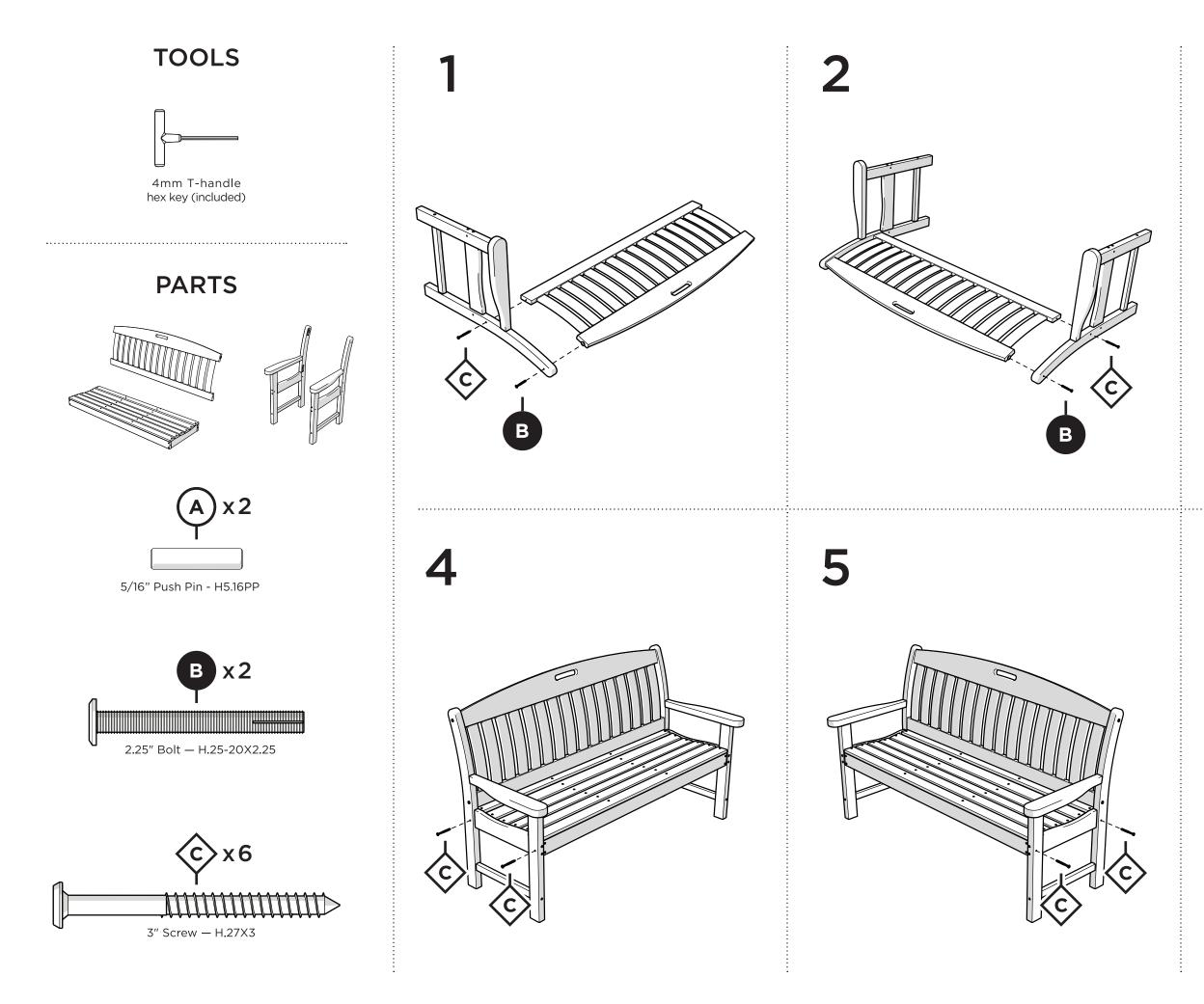
For a quick clean: Simply wipe down with soap and water.

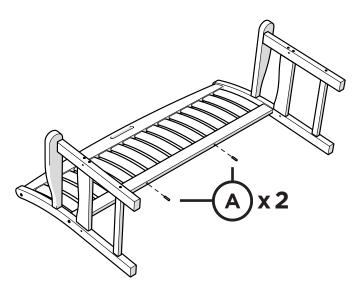
#### For a deeper clean:

You'll need:

- »  $^{1\!\!/_3}$  bleach and  $^{2\!\!/_3}$  water solution
- » clean cloth
- » soft bristle brush

Wipe on solution with your cloth and let it sit on the lumber for a few minutes (this will not affect the color). Then, loosen any dirt and debris that may catch in surface grooves with a soft bristle brush; hose down to rinse.







# POLYWOOD